



Washbasins In-Out ACER1061SZ

Benedini Associati, 2010

Semi-recessed washbasin



Finishes



White Exmar ACER1061SZ



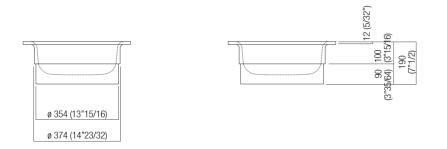
Semi-recessed circular washbasin in white Exmar, without tap hole and overflow. Designed for waste .MET0563 or .MET0418L with concealed waste trap .PLA0456. Materials used: Exmar.

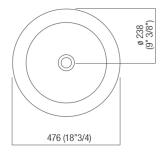
Height:	10.0 cm	4" inches
Diameter:	48.0 cm	18" 7/8 inches
Weight:	10.0 kg	22 lbs
Packaging measurements:	58 x 58 x 29 cm	22"7/8 x 22"7/8 x 11"3/8 inches
Weight with packaging:	13.0 kg	29 lbs





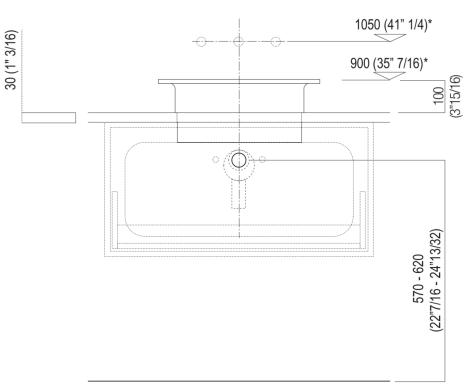
Main dimensions









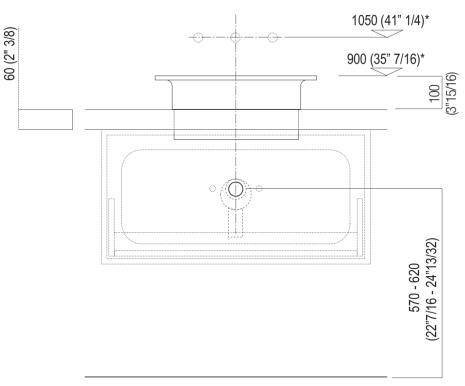


Installation notes: countertop to be rested on cabinet with thickness cm 3 (1"3/16)

Scarico per sifone a bottiglia e ad incasso Drain for bottle trap and concealed waste trap







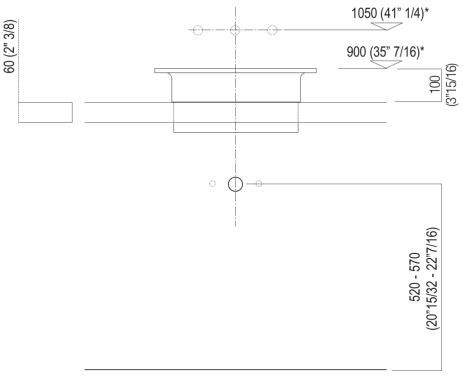
Installation notes: countertop to be rested on cabinet with thickness cm 6 (2"3/8)

Scarico per sifone a bottiglia e ad incasso Drain for bottle trap and concealed waste trap





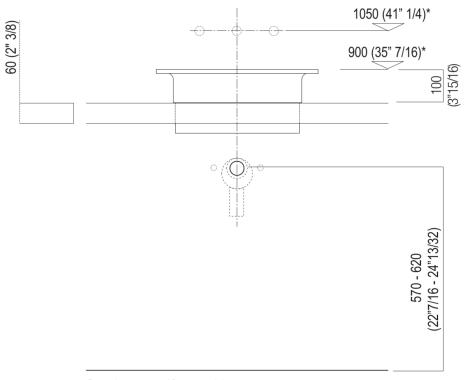
Installation notes: countertop with concealed wall fixings/freestanding with thickness cm 6 (2"3/8)



Scarico per sifone a bottiglia Drain for bottle trap





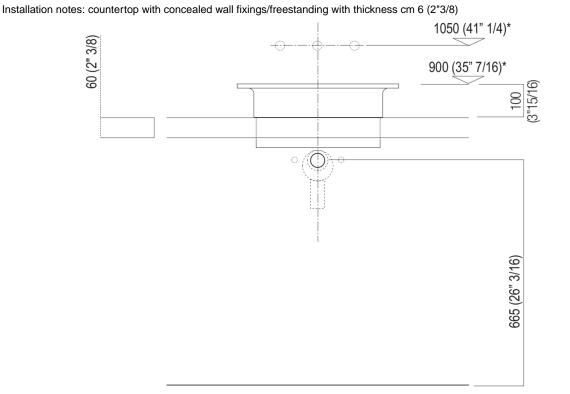


Installation notes: countertop with concealed wall fixings/freestanding with thickness cm 6 (2"3/8)

Scarico per sifone ad incasso Drain for concealed waste trap



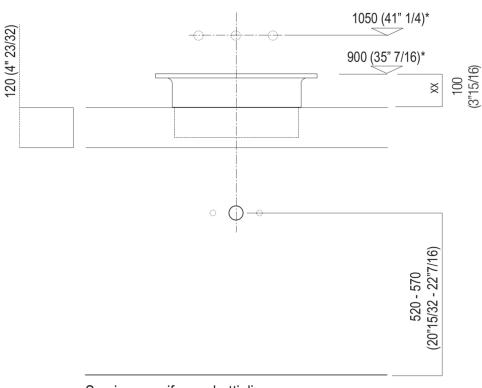




Scarico per sifone ad incasso e piletta con canotto fisso Drain for concealed waste trap with not adjustable pipe





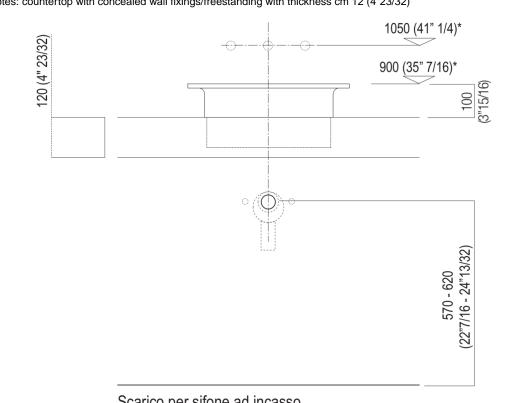


Installation notes: countertop with concealed wall fixings/freestanding with thickness cm 12 (4"23/32)

Scarico per sifone a bottiglia Drain for bottle trap





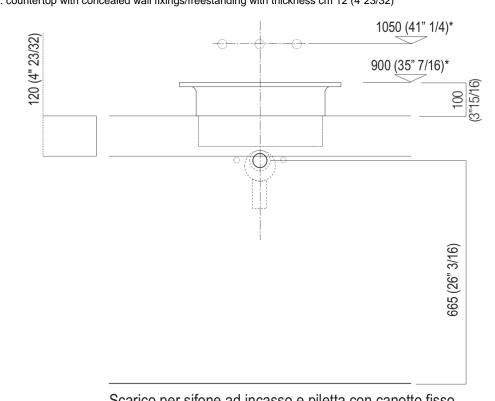


Installation notes: countertop with concealed wall fixings/freestanding with thickness cm 12 (4"23/32)

Scarico per sifone ad incasso Drain for concealed waste trap







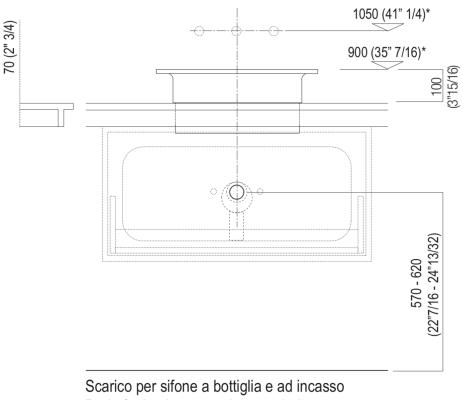
Installation notes: countertop with concealed wall fixings/freestanding with thickness cm 12 (4"23/32)

Scarico per sifone ad incasso e piletta con canotto fisso Drain for concealed waste trap with not adjustable pipe





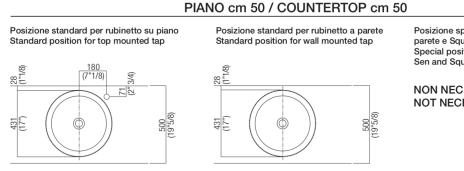
Installation notes: countertop Evoluzione



Drain for bottle trap and concealed waste trap

*h.consigliata / advised h.

Holes for semi-recessed washbasins and top mounted taps for top



Posizione speciale per rubinetto Sen a parete e Square con bocca curva Special position for wall mounted tap Sen and Square white curved spout

NON NECESSARIA NOT NECESSARY





Tap position, recommended height

